## COGNEX



## COGNEX

## **IN-SIGHT 3800 SERIES**

All-in-one vision system meets all your vision needs

High speed, high resolution, high flexibility. The In-Sight® 3800 has it all.

This advanced vision system provides a powerful, yet easy-to-use, solution for automated inspections. Embedded with a full set of robust rule-based tools and innovative edge learning technology, In-Sight 3800 solves a range of manufacturing applications, from defect detection and assembly verification to character reading and more.

- Run more inspections in less time.
- Improve the accuracy of your results.
- Seamlessly scale your solution.



## Run more inspections in less time


Maximize throughput with high-speed processing and quick setup.


Tools running 2X faster than previous generation vision systems offer ultimate power and performance for any job



Advanced defect detection and OCR functionality automates a variety of tasks, from simple to complex







## Improve the accuracy of your results

Generate high-resolution, high-contrast images that detect even the most subtle defects.

Integrated multi-color lighting accommodates a range of application requirements and operating conditions

PAGE 12

Unique high-dynamic range plus (HDR+) technology optimizes image formation in a single acquisition

PAGE 13







## Seamlessly scale your solution

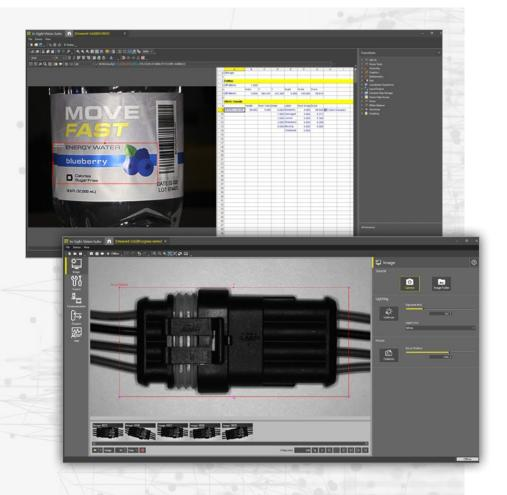
Create jobs in a common software platform that supports scalability across In-Sight products and offers both point-and-click and advanced setup options.

Robust spreadsheetbased job creation enables more control over tool parameters for complex tasks

PAGE 9

Intuitive EasyBuilder® interface simplifies the training workflow for quick deployment

PAGE 10



## Comprehensive toolset solves tasks of varying complexity

Integrating AI and rule-based tools in a single vision system, the In-Sight 3800 addresses a wide range of error-proofing applications. The tools can be used individually for simple jobs or combined to automate more challenging problems.








### Al tools


The In-Sight 3800 is embedded with powerful edge learning tools that leverage AI technology to train and process images on device, or "at the edge" of where the data is collected, to deliver accurate results in real time.

Edge learning tools are easy-to-use and simple to deploy with example-based training and no experience needed.



ViDi EL Segment

Extract defects, regions, and objects from complex parts and backgrounds.



ViDi EL Classify

Detect and sort parts based on multiple features or characteristics.



ViDi EL Read

Read characters on reflective, low-contrast, and non-flat surfaces, including multi-line text.



## **Training**ViDi EL to

ViDi EL tools can be trained in minutes, using as few as five to ten example images of the relevant classes or characters.

Training is done directly on device, without the use of a central processing unit (CPU).











#### Confidence score


Get real-time, visual feedback on the accuracy of your results. The confidence score verifies whether the ViDi EL tool correctly predicted the output, leading to less manual intervention and more reliable inspections.




<sup>\*</sup>Rule-based tool performance is 2x faster than In-Sight 7800/7900 series. Al tool performance is 3-6x faster than In-Sight 2800 series.




Automotive: Segment nested parts for targeted inspection




Automotive: Identify subtle, variable defects




Food and beverage: Detect and classify multiple types of defects




Electronics: Extract different regions in a part and segment them by class



Life sciences: Separate the liquid levels in test tube samples




Food and beverage: Ensure shape uniformity of products moving down the line





## **Classification examples**

## Consumer products: Detect presence/absence in kitted products and run multi-ROI classification






Electric vehicle (EV) batteries: Check parts for surface-level defects







Automotive electronics: Detect presence/absence of components and classify defects









Automotive assembly: Inspect large parts for subtle defects








Consumer products: Classify scents or flavors on packaging





Blue





Food & beverage: Identify damaged or missing components













Logistics: Read multiple lines of text on different package types



Consumer product: Decipher lot codes against variable backgrounds



Automotive: Read codes on low-contrast and reflective surfaces



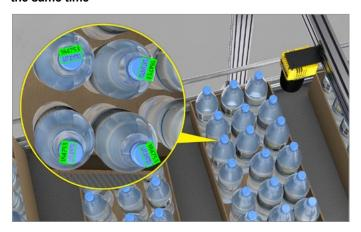
Pharmaceutical: Perform on-line verification at high speeds



Automotive: Decipher hard-to-read text etched on metallic surfaces



Food & beverage: Read lot codes on multiple products at the same time



### **Rule-based vision tools**

In-Sight 3800 is also equipped with an extensive library of industry-proven traditional vision tools that allow you to measure distance and blobs, count pixels, and patterns, read codes, guide robots, perform math and logic, and more. These tools run 2X faster on In-Sight 3800 than previous generation products, so you can solve applications more quickly and accommodate faster line speeds.

#### Barcode reading: Read codes on curved surfaces




Brightness: Detect presence/absence of components based on varying brightness levels







Gauging: Detect edges and measure the distance between them




Robotic guidance: Pick and place finished products into bins



Counting: Count components to verify completeness



Code reading and OCR: Read multiple 2D codes and text across a large scanning area



## Common software platform offers flexible development options

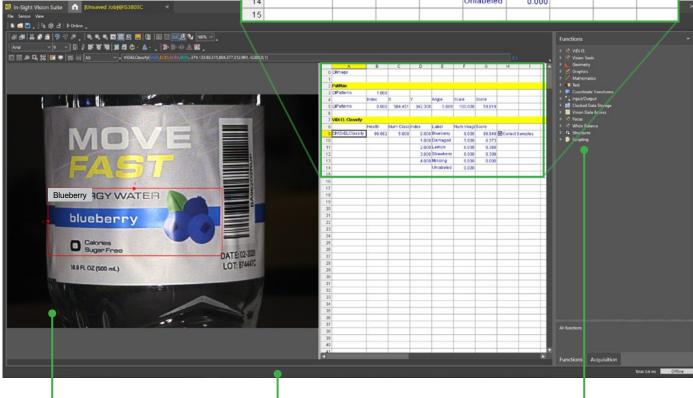
In-Sight Vision Suite software is common across all In-Sight products and includes two programming environments — spreadsheet and EasyBuilder — which allows you to seamlessly scale your solution as your business needs evolve.

# Spreadsheet guides users through advanced applications

The In-Sight spreadsheet interface allows you to quickly set up and run jobs without the need for programming. This robust development environment provides you with the flexibility to make critical adjustments to job parameters, so you can adapt your applications as your requirements change.

Powerful spreadsheet interface allows users to solve complex applications





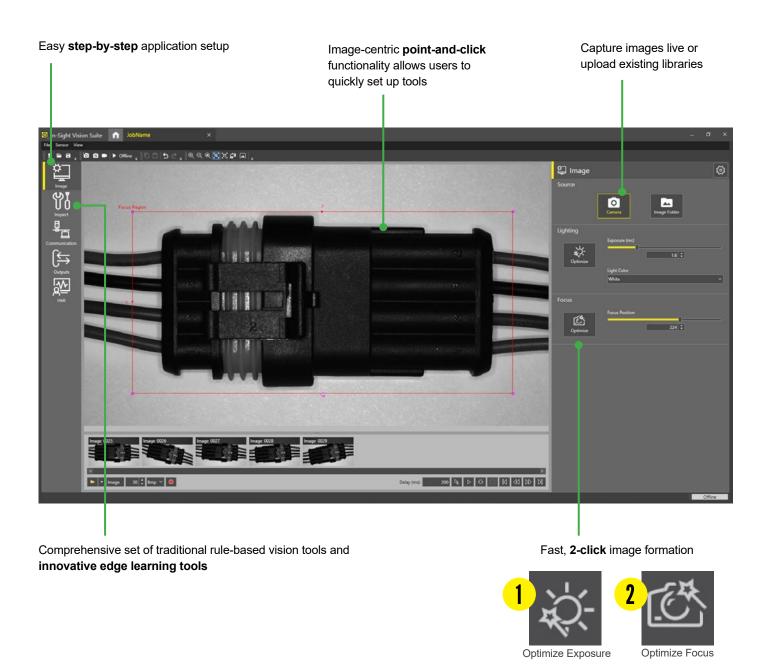
Easily review and recall files with image playback

**Full I/O and communications** function set streamlines factory integration

Full suite of AI- and rule-based **vision tools** 

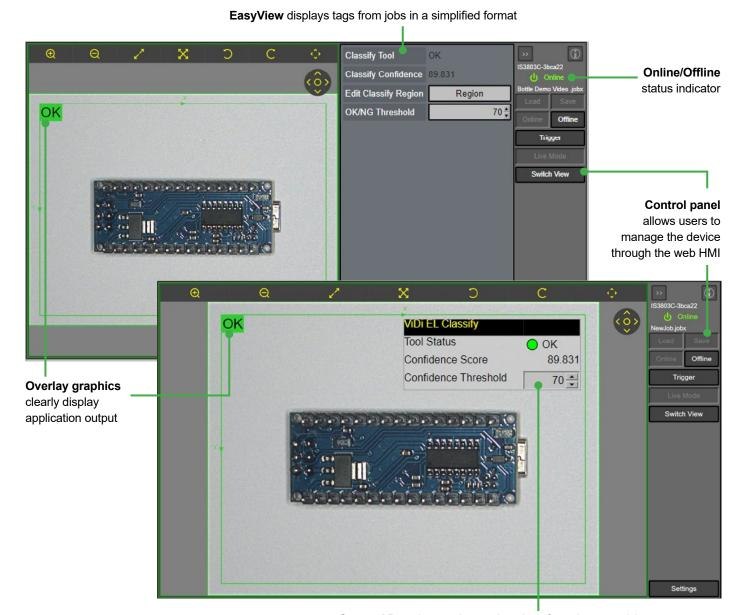
## EasyBuilder development environment simplifies setup and delivers rapid turnaround

With its point-and-click programming, the EasyBuilder interface within In-Sight Vision Suite is ideal for developing simple or common jobs. The intuitive process guides developers step-by-step through setup — from image capture to the final result and beyond — allowing both new and experienced users to configure vision applications.



### Web-based HMI offers real-time application testing and optimization

The In-Sight 3800 provides access to a web-based human-machine interface (HMI) that enables runtime visualization. From the HMI, users can view inspection results and modify setup parameters to optimize their application.



CustomView shows advanced settings from the spreadsheet

## Set up applications, directly on the factory floor, with VisionView Web

VisionView Web is a display panel that allows you to quickly train, update, and monitor jobs on the production line, without the need for a PC. Having this technology on the factory floor improves efficiency, facilitates easy device management, and provides real-time feedback for immediate process improvements.

www.cognex.com/VisionView



## Full-featured vision system solves wide range of applications

The In-Sight 3800 is engineered with the entire suite of innovative Cognex vision tools and convenient features that deliver fast, reliable automation.



## Powerful, flexible integrated lighting

Multi-color (RGBW and IR) lighting options allow you to optimize image contrast for your application, regardless of operating conditions. Simply click a button in In-Sight Vision Suite to change the light color and generate high-resolution images for more accurate inspections.



Actual part



Red light: Numbers are unclear



Blue light: Numbers are clear




## Innovative technology pushes the boundaries of HDR

HDR+ enhances the capabilities of HDR technology by optimizing contrast automatically. This creates a more uniformed, more detailed image in a single acquisition. Available in both monochrome and color options, HDR+ delivers higher contrast and image quality that allow you to:

- See features that were not visible before
- Reduce light intensity
- Increase depth of field

#### Part inspection and OCR



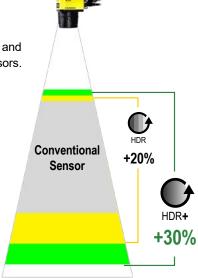
Without HDR: Embedded parts are unclear.



With HDR+: Serial code and bearings are both visible.

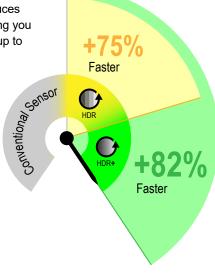
#### Greater depth-of-field

HDR+ reduces over- and under-exposure, providing greater depth-of-field than standard HDR technology and conventional imaging sensors.



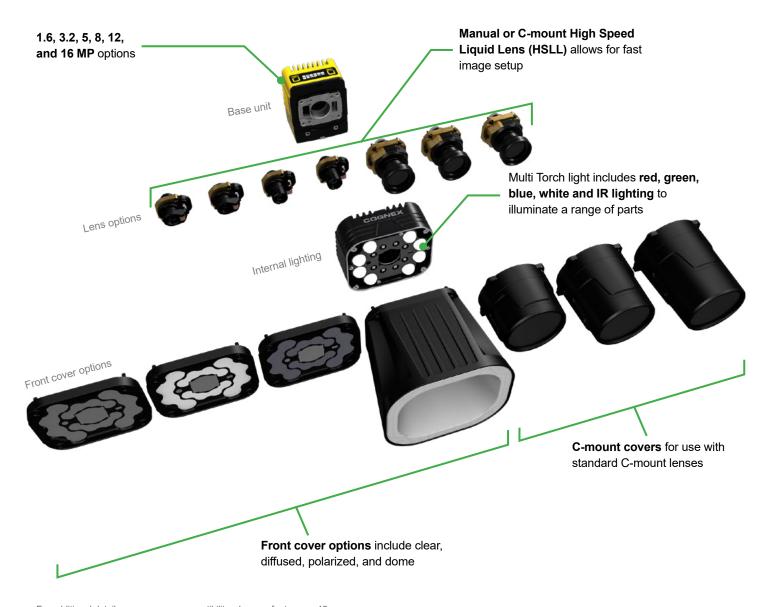
#### Faster line speeds

HDR+ significantly reduces exposure times, enabling you to accommodate lines up to 80% faster.

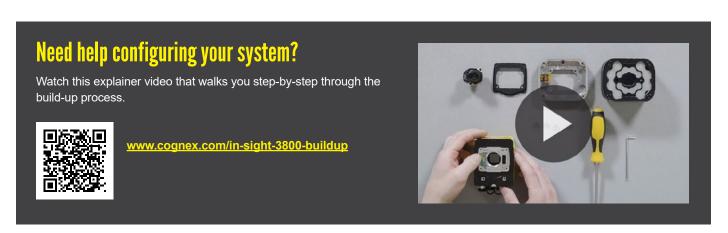


### Scalable architecture for current and future needs

The In-Sight 3800 series offers a variety of accessories and modular components. This flexibility enables users to adapt to keep up with changing demands, such as new changes, faster line speeds, and higher quality standards.



For additional details on accessory compatibility, please refer to page 19.

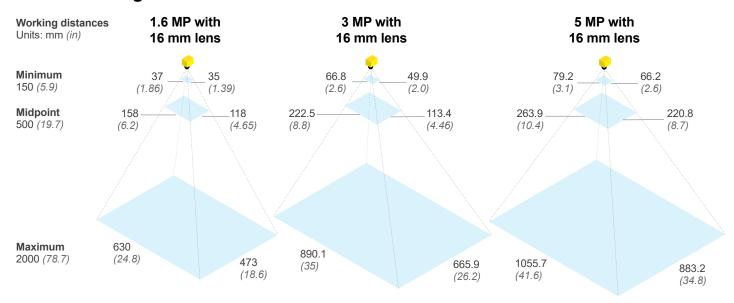


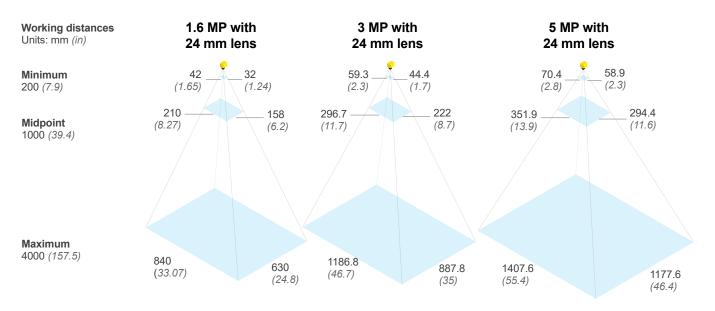
IN-SIGHT 3800 SERIES SPECIFICATIONS						
Image Sensor	IS3801M	IS3801C	IS3803M	IS3803C	IS3805M	IS3805C
Bit Depth	8-bit monochrome	24-bit color	8-bit monochrome	24-bit color	8-bit monochrome	24-bit color
Frames per Second (Maximum, Full Resolution)	125 fps	52 fps	47 fps	30 fps	32 fps	21 fps
Sensor Type	1/2.3" CMOS,	global shutter	1/1.8" CMOS,	global shutter	2/3" CMOS, g	global shutter
Sensor Properties	6.3 mm diagonal, 3.4 pix			.45 x 3.45 µm square rels	11.1 mm diagonal, 3. pix	45 x 3.45 µm square els
Maximum Image Resolution (pixels)	1440 x	1080	2048	x 1536	2448)	2048
Electronic Shutter Speed	19.5 µs to 2	200,000 µs	25.1 µs to	200,000 μs	19.1 µs to	200,000 µs

Image Sensor	IS3808M	IS3808C	IS3812M	IS3812C	IS3816M	IS3816C
Bit Depth	8-bit monochrome	24-bit color	8-bit monochrome	24-bit color	8-bit monochrome	24-bit color
Frames per Second (Maximum, Full Resolution)	24 fps	12 fps	22 fps	11 fps	18 fps	8 fps
Sensor Type	2/3" CMOS, g	global shutter	1/1.1" CMOS,	global shutter	1.1" CMOS, (	global shutter
Sensor Properties	-	74 x 2.74 μm square els	,	.74 x 2.74 μm square rels	16.8 mm diagonal, 2.	
Maximum Image Resolution (pixels)	2840 >	x 2840	4096	x 3000	5320 >	¢ 3032
Electronic Shutter Speed	22 µs to 200,000 µs		22 µs to 2	00,000 μs	29.1 µs to	200,000 μs

Vision System					
Memory	4 GB				
Lens Type	C-Mount, Cognex High Speed Liquid Lens Autofocus, or Cognex manual focus lens (used with Multi-Torch Illumination accessory).				
Trigger	1 opto-isolated, acquisition trigger input.				
Discrete Inputs	1 opto-isolated, acquisition trigger input.  Up to 3 general-purpose inputs when connected to the Breakout cable.				
Discrete Outputs	Up to 4 high-speed outputs when connected to the Breakout cable.				
Status LEDs	Pass/Fail LED and Indicator Ring, Network LED and Error LED.				
High Speed Liquid Lens Lifespan	Number of Focus Cycles: 1800 M cycles				
Job/Program Memory	7.2 GB non-volatile flash memory; unlimited storage via remote network device.				
Image Processing Memory	512 MB SDRAM				
	2 Ethernet ports, 10/100/1000 BaseT with auto MDIX. IEEE 802.3 TCP/IP Protocol.				
Network Communication	1 USB-C port (supports direct connection to In-Sight Vision Suite on a PC, no factory floor protocols supported).  Supports DHCP, static, and link-local IP address configuration.				
Communication Protocols	TCP/IP, PROFINET, EtherNet/IP, SLMP, ModbusTCP, (S)FTP, RS-232C				
Power Consumption	24 V DC ± 10%, 2.0 A maximum.				
Power Output	24 V DC at 1.0 A maximum to external light.				
Material	Die-cast aluminum and zinc housing.				
Finish	Painted.				
Mounting	Four M3 threaded mounting holes. See Accessories for supported mounts.  Pattern: 38.5 × 58.5 mm (1.52 × 2.60 in)				
Weight	In-Sight 3800 with no accessories attached: 570 g (20.10 oz).  With 45 mm plastic C-Mount cover (COV-380-CMNT-45): 625 g (22.0 oz.) - no lens included.  With 60 mm plastic C-Mount cover (COV-380-CMNT-60): 635 g (22.4 oz.) - no lens included.  With 75 mm plastic C-Mount cover (COV-380-CMNT-75): 650 g (22.9 oz.) - no lens included.  With Multi-Torch Illumination, High Speed Liquid Lens (16 mm), and standard front cover: 840 g (29.6 oz.).  With Multi-Torch Illumination, High Speed Liquid Lens (16 mm), and dome attachment: 970 g (34.2 oz.).				
Ambient/Environment Temperature	0° C to 40° C (32° F to 104° F)				
Storage Temperature	-20° C to 80° C (-4° F to 176° F)				
Humidity	<95% non-condensing				
Protection	IP67 with all cables properly attached (or the provided connector plug installed), the IP67-rated cover, or Multi Torch attachment properly installed.				
Shock (Packaging)	IEC 60068-2-27: 18 shocks (3 shocks in each polarity in each (X, Y, Z) axis) 80 Gs (800 m/s2 at 11 ms, half-sinusoidal) with cables or cable plugs and a 150 gram or lighter lens attached.				
Vibration (Shipping and Storage)	IEC 60068-2-6: vibration test in each of the three main axis for 2 hours at 10 Gs (10 to 500 Hz at 100 m/s2 / 15 mm) with cables or cable plugs and a 150 gram or lighter lens attached.				
Regulations/Conformity	CE, FCC, KCC, TÜV SÜD NRTL, EU RoHS, China RoHS				

## Field of view diagrams\*






\*Field of view diagrams are based on the minimum and maximum focus distances of the High Speed Liquid Lens. If using a High Speed Liquid Lens with the Multi Torch light accessory, the system will perform best at distances between 150–500 mm (5.9–19.7 in) in terms of light intensity/uniformity.



## Find the right lens for your application

The Cognex lens advisor makes it easy to select the right lens for your application. Plug in your specifications, hit "Calculate," and let the advisor take care of the rest.

cognex.com/lens-advisor



<sup>\*</sup>Field of view diagrams are based on the minimum and maximum focus distances of the High Speed Liquid Lens. If using a High Speed Liquid Lens with the Multi Torch light accessory, the system will perform best at distances between 150–500 mm (5.9–19.7 in) in terms of light intensity/uniformity.

## ${\bf Product~IDs~and~descriptions^*}$

	Product ID	Resolution	Mono/Color	Performance	Light	Lens	Cover	Toolset
	IS3801MP-00001-SA	1.6 MP	Mono	Performance	None	None	None	EB/SS <sup>1</sup> , all too
18	IS3801CP-00001-SA	1.6 MP	Color	Performance	None	None	None	EB/SS, all too
OJ.	IS3801MS-00001-SA	1.6 MP	Mono	Standard	None	None	None	EB/SS, all too
	IS3801CS-00001-SA	1.6 MP	Color	Standard	None	None	None	EB/SS, all too
	IS3801MP-14621-SA	1.6 MP	Mono	Performance	Multi Torch	16 mm HSLL	Diffused	EB/SS, all too
	IS3801CP-14621-SA	1.6 MP	Color	Performance	Multi Torch	16 mm HSLL	Diffused	EB/SS, all too
S	IS3801MP-14821-SA	1.6 MP	Mono	Performance	Multi Torch	24 mm HSLL	Diffused	EB/SS, all too
	IS3801CP-14821-SA	1.6 MP	Color	Performance	Multi Torch	24 mm HSLL	Diffused	EB/SS, all too
_	IS3803MP-00001-SA	3.2 MP	Mono	Performance	None	None	None	EB/SS, all too
	IS3803CP-00001-SA	3.2 MP	Color	Performance	None	None	None	EB/SS, all too
	IS3803MS-00001-SA	3.2 MP	Mono	Standard	None	None	None	EB/SS, all too
	IS3803CS-00001-SA	3.2 MP	Color	Standard	None	None	None	EB/SS, all too
	IS3803MP-14621-SA	3.2 MP	Mono	Performance	Multi Torch	16 mm HSLL	Diffused	EB/SS, all too
	IS3803CP-14621-SA	3.2 MP	Color	Performance	Multi Torch	16 mm HSLL	Diffused	EB/SS, all too
	IS3803MP-14821-SA	3.2 MP	Mono	Performance	Multi Torch	24 mm HSLL	Diffused	EB/SS, all too
	IS3803CP-14821-SA	3.2 MP	Color	Performance	Multi Torch	24 mm HSLL	Diffused	EB/SS, all too
_	IS3805MP-00001-SA	5 MP	Mono	Performance	None	None	None	EB/SS, all to
-	IS3805CP-00001-SA	5 MP	Color	Performance	None	None	None	EB/SS, all too
	IS3805MS-00001-SA	5 MP	Mono	Standard	None	None	None	EB/SS, all to
	IS3805CS-00001-SA	5 MP	Color	Standard	None	None	None	EB/SS, all too
	IS3805MP-14621-SA	5 MP	Mono	Performance	Multi Torch	16 mm HSLL	Diffused	EB/SS, all too
	IS3805CP-14621-SA	5 MP	Color	Performance	Multi Torch	16 mm HSLL	Diffused	EB/SS, all too
SI	IS3805MP-14821-SA	5 MP	Mono	Performance	Multi Torch	24 mm HSLL	Diffused	EB/SS, all too
	IS3805CP-14821-SA	5 MP	Color	Performance	Multi Torch	24 mm HSLL	Diffused	EB/SS, all too
	IS3808MX-00001-SA	8 MP	Mono	Max	None	None	None	EB/SS, all too
7	IS3808CX-00001-SA	8 MP	Color	Max	None	None	None	EB/SS, all too
	IS3808MS-00001-SA	8 MP	Mono	Standard	None	None	None	EB/SS, all too
	IS3808CS-00001-SA	8 MP	Color	Standard	None	None	None	EB/SS, all too
	IS3812MX-00001-SA	12 MP	Mono	Max	None	None	None	EB/SS, all to
	IS3812CX-00001-SA	12 MP	Color	Max	None	None	None	EB/SS, all too
	IS3812MS-00001-SA	12 MP	Mono	Standard	None	None	None	EB/SS, all too
	IS3812CS-00001-SA	12 MP	Color	Standard	None	None	None	EB/SS, all too
	IS3816MX-00001-SA	16 MP	Mono	Max	None	None	None	EB/SS, all too
TO THE PERSON NAMED IN COLUMN TO THE	IS3816CX-00001-SA	16 MP	Color	Max	None	None	None	EB/SS, all too
	IS3816MS-00001-SA	16 MP	Mono	Standard	None	None	None	EB/SS, all too
	IS3816CS-00001-SA	16 MP	Color	Standard	None	None	None	EB/SS, all too

<sup>\*</sup>This table includes only the most common product models. To get information on other available models, please contact Cognex Sales at cognex.com/contact-sales.

<sup>1</sup> EasyBuilder/Spreadsheet

## **Components and accessories**

MULTI TORCH LIGHT					
	Product ID	Description			
(3)	380-TORCH-MULTI-AF <sup>1</sup>	Multi Torch Accessory Kit for autofocus lenses. Includes: Multi Torch illumination module, mount for illumination module (CLN-CXXFXX-HSLL High-Speed Liquid Lenses only), diffused cover, illumination PCB, 2 mm hex tool.			
	380-TORCH-MULTI-MF <sup>1</sup>	Multi Torch Accessory Kit for manual focus lenses. Includes: Multi Torch illumination module, mount for illumination module (CLN-CXXFXX manual lenses only), diffused cover, illumination PCB, 2 mm hex tool.			

MULTI TORCH FRONT COVERS					
	Product ID	Description			
	380-TORCH-COVDIF <sup>1</sup>	Multi Torch diffused front cover			
	380-TORCH-COVPOL <sup>1</sup>	Multi Torch cross-polarized front cover			
	380-TORCH-COVCLR <sup>1</sup>	Multi Torch clear front cover			
	380-TORCH-DOME <sup>1</sup>	Multi Torch dome attachment			

BANDPAS	BANDPASS FILTERS					
	Product ID	Description				
	380-TORCH-BP470 <sup>1</sup>	Blue bandpass filter for Multi Torch				
	380-TORCH-BP635 <sup>1</sup>	Red bandpass filter for Multi Torch				

MOUNTIN	MOUNTING BRACKETS				
	Product ID	Description			
M	BKT-INS-01	Mounting bracket with M3, M4 and 1/4 - 20 mounting holes			
	ISB-7000-7K	Converter mounting bracket with M3 socket head screws/wrench			
	ISB-7000-5K	Converter mounting bracket with Phillips flat head M3 screws and M4 screws			

	LENSES	
	Product ID	Description
	CLN-C16F8FS-HSLL <sup>1</sup>	16 mm HSLL
	CLN-C24F6FS-HSLL <sup>1</sup>	24 mm HSLL
	CLN-C16F8FS <sup>1</sup>	16 mm manual focus lens
	CLN-C24F6FS <sup>1</sup>	24 mm manual focus lens
	CLN-C16F65-HSLL-HR <sup>3</sup>	16 mm HSLL - high resolution
	CLN-C25F65-HSLL-HR <sup>3</sup>	25 mm HSLL - high resolution
	CLN-C35F06-HSLL-HR <sup>3</sup>	35 mm HSLL - high resolution
	LMC-ML-M0818HR <sup>2</sup>	8 mm Moritex HR series lens
	LMC-ML-M1218HR <sup>2</sup>	12 mm Moritex HR series lens
	LMC-ML-M1618HR <sup>2</sup>	16 mm Moritex HR series lens
	LMC-ML-M2518HR <sup>2</sup>	25 mm Moritex HR series lens
	LMC-ML-M3520HR <sup>2</sup>	35 mm Moritex HR series lens
	LMC-ML-M5025HR <sup>2</sup>	50 mm Moritex HR series lens
	LMC-ML-M0625UR <sup>1</sup>	6 mm Moritex UR series lens
	LMC-ML-M0822UR <sup>1</sup>	8 mm Moritex UR series lens
	LMC-ML-M1218UR <sup>1</sup>	12 mm Moritex UR series lens
	LMC-ML-M1616UR <sup>1</sup>	16 mm Moritex UR series lens
	LMC-ML-M2516UR <sup>1</sup>	25 mm Moritex UR series lens
	LMC-ML-M3520UR <sup>1</sup>	35 mm Moritex UR series lens
	LMC-ML-M5025UR <sup>1</sup>	50 mm Moritex UR series lens
	LMC-ML-U0618SR <sup>4</sup>	6 mm Moritex SR series lens
	LMC-ML-U1217SR <sup>4</sup>	12 mm Moritex SR series lens
	LMC-ML-U1615SR <sup>4</sup>	16 mm Moritex SR series lens
A. Price	LMC-ML-U2515SR <sup>4</sup>	25 mm Moritex SR series lens
	LMC-ML-U3518SR <sup>4</sup>	35 mm Moritex SR series lens
	LMC-ML-U5022SR <sup>4</sup>	50 mm Moritex SR series lens
LENO COV		

LENS COVERS				
	Product ID	Description		
	COV-380-CMNT-45	45 mm plastic lens cover		
	COV-380-CMNT-60	60 mm plastic lens cover		
	COV-380-CMNT-75	75 mm plastic lens cover		
	COV-7000-CMNT-LGX	30 mm lens cover extender		

- 1 Compatible with IS3801/3803/3805.
- 2 Compatible with IS3801.
- 3 Compatible with IS3808/3812.
- 4 Compatible with IS3808/3812/3816.

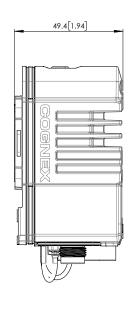
CADIEC		
CABLES		
	Product ID	Description
0	IVSL-5PM12-JXXX	External light cable, yellow (300 mm, 500 mm, 1000 mm, 2000 mm)
0	IVSL-M12-NSB-XXX	External light cable, black (300 mm, 1000 mm, 2000 mm)
0	CCB-M12LTF-XX	External light cable, gray (0.5 m, 1 m, 2 m, 5 m)
	ICQ-CB-0.5-IFL-M12	Black M12 to M12 cable with a small in-line capacitor (2 m)
	CCB-84901-2001-XX	Ethernet cable, X-coded M12-8 to RJ-45 (2 m, 5 m, 10 m, 15 m, 30 m)
	CCB-84901-2RBT-XX	Ethernet cable, X-coded M12-8 to RJ-45 (2 m, 5 m, 10 m)
	CCB-PWRIO-XX	Breakout cable, M12-12 to flying lead (5 m, 10 m, 15 m)

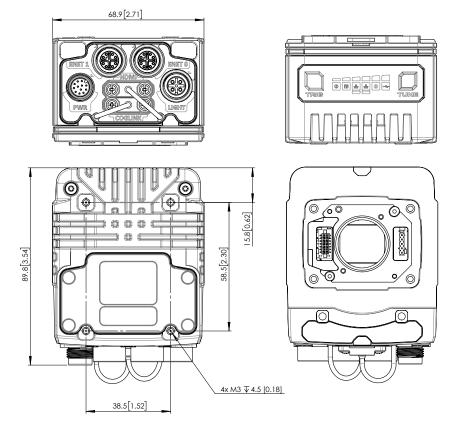
VISIONVIEW WEB				
	Product ID	Description		
	VVW-P	VV Web HDMI Panel		
	VVW-H-AU	CFKIT, VV Web HDMI with AU PS		
- E	VVW-H-EU	CFKIT, VV Web HDMI with EU PS		
= ===	VVW-H-NOM	CFKIT, VV Web HDMI with NOM PS		
	VVW-H-UK	CFKIT, VV Web HDMI with UK PS		
	VVW-H-US	CFKIT, VV Web HDMI with US PS		

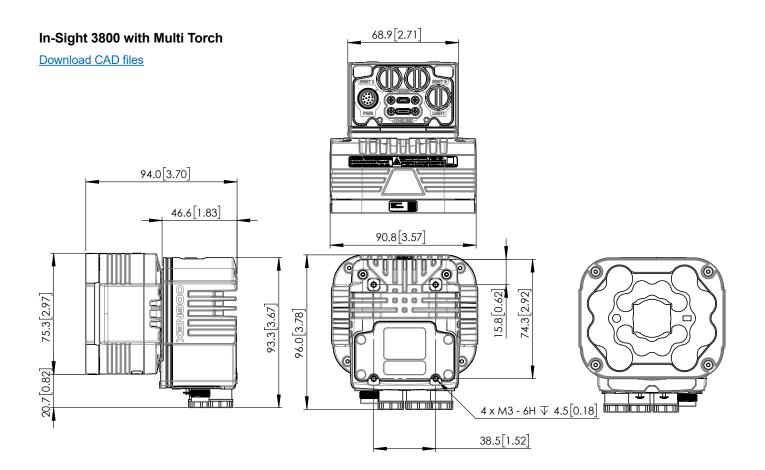
## Dimensions Units: mm, [in]

#### In-Sight 3800 base unit

**Download CAD files** 

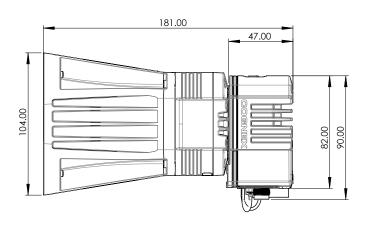


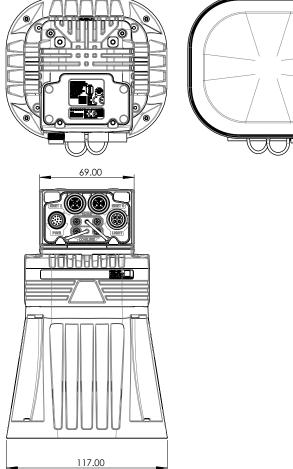




#### In-Sight 3800 with Dome

#### **Download CAD files**

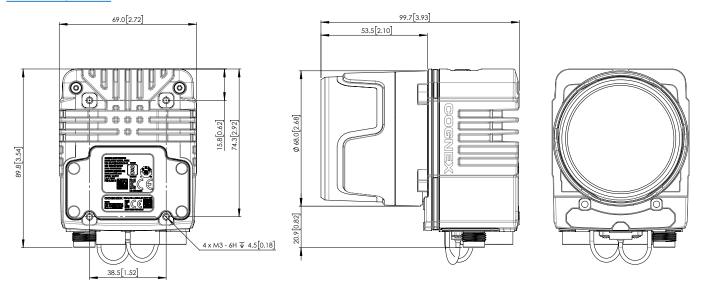




#### In-Sight 3800 with C-mount

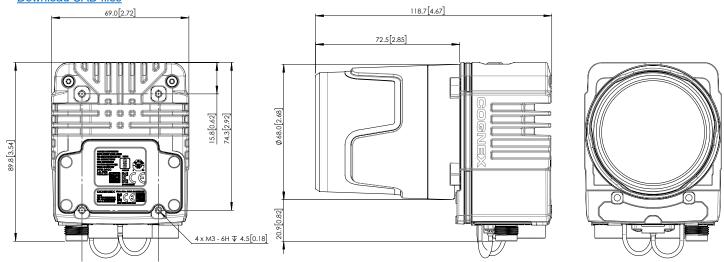
#### 45 mm C-mount cover

#### **Download CAD files**



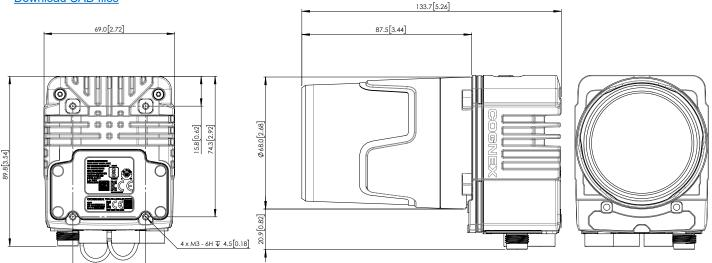
#### 60 mm C-mount cover

#### **Download CAD files**

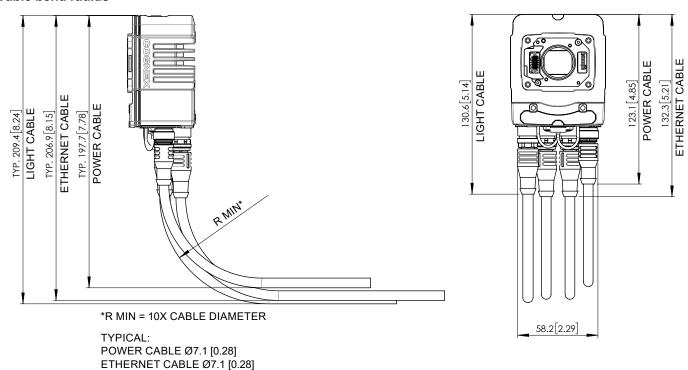


#### 75 mm C-mount cover

#### **Download CAD files**



#### Cable bend radius



Companies around the world rely on Cognex vision and barcode reading solutions to optimize quality, drive down costs, and control traceability.

#### **Corporate Headquarters** One Vision Drive Natick, MA 01760 USA

LIGHT CABLE Ø7.5 [0.3]

#### **Regional Sales Offices**

#### **Americas**

+1 844 999 2469 North America +55 11 4210 3919 Brazil +800 733 4116 Mexico

Europe

Hungary

+43 800 28 16 32 Austria Belgium +32 289 370 75 +420 800 023 519 Czechia +33 1 76 54 93 18 France Germany +49 721 958 8052

+36 800 80291

Ireland Italy Netherlands Poland Romania Spain Sweden

+353 21 421 7500 +39 02 3057 8196 +31 207 941 398 +48 717 121 086 +40 741 041 272 +34 93 299 28 14 +46 21 14 55 88 +41 445 788 877 Switzerland Turkey +90 216 900 1696

+44 121 29 65 163

United Kingdom Asia-Pacific

+61 2 7202 6910 Australia China +86 21 5875 1133 India Indonesia Japan Korea Malaysia New Zealand Phillipines Singapore

+62 21 3076 1792 +81 3 5977 5400 +82 2 539 9047 +6019 916 5532 +64 9 802 0555 +63 2 8539 3990 +65 3158 3322 +886 02 7703 2848 Thailand +66 6 3230 9998 +84 98 2405167 Vietnam

+91 7305 040397

© Copyright 2023, Cognex Corporation. All information in this document is subject to change without notice. All Rights Reserved. Cognex, In-Sight, and EasyBuilder are registered trademarks of Cognex Corporation. ViDi is a trademark of Cognex Corporation. All other trademarks are property of their respective owners. Lit. No. IS3800DS-12-2023